





Welcome Home



# More then Just a Developer, We are home builders.







We at Maghera Developments, have over 20 years of experience delivering high quality homes to an exceptional level of finish.

We have recently been awarded "Best Bespoke Home Builder - Northern Ireland" in the BUILD Awards 2022 and "Bespoke Homebuilder of the year" in the Corporate Live Wire Magazine Innovation & Excellence Awards 2022 for our most recent Development in Newcastle, Co. Down, "The Corragh".

This project is our latest development of beautifully finished homes in a much sought after area and offers a once in a lifetime opportunity to own a home right in the heart of Maghera village.

Find out more about us: www.maghera-developments.com

## **Our Agent:**


## **Property Directions**











0345 222 11 00

Established in 2003 by Terry Cowan and Eugene Jennings, Property Directions is a recognised brand in the area and has two established high street locations in Newcastle and Castlewellan.

Property Directions also have in house mortgage advisors available at both of their Main Street branches. If you are thinking of buying, you can speak to one of their advisors who can help you set your budget.

Fully accredited and with nearly 20 years of experience, Property Directions are one of the largest estate agents in the area.





## Maghera Village - Co. Down



The Tower, situated on the Carnacaville Road in the heart of the picturesque village of Maghera Co. Down is a great opportunity to own a beautiful home in this quaint area nestled between the local towns of Newcastle, Castlewellan & Dundrum.



#### **Travel Distances**

| Newcastle Town Centre    | 2.7 Miles  |
|--------------------------|------------|
| Castlewellan Town Centre | 3.3 Miles  |
| Dundrum Town Centre      | 2.7 Miles  |
| Tesco Store (Newcastle)  | 2.3 Miles  |
| Downpatrick Town Centre  | 11.5 Miles |
| Newry (City Centre)      | 20.8 Miles |
| Belfast (City Centre)    | 31.2 Miles |

# **The Site**







Renders for illustrative purposes only

## **Site Background**



The tower takes its name from the old ruins of Maghera Round tower located approx. 400m south west from our site.

It is believed that St. Domangard (or Donard) founded a monastery here in the early Christian period c.500 AD. He lived as a hermit on nearby Sliabh Slángha mountain which is now known as Slieve Donard, so named after St. Domangard.

The tower, which is built from rough uncoursed granite fieldstones, is believed to have fallen in the 18th century as a result of storm damage. All we see today is a 5.4 metre high stump with a large breech on the eastern side of the tower.





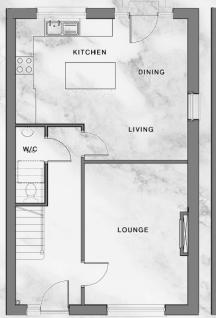
# **HOUSE TYPE (A)**



Dimensions noted below are indicative and may vary

| 40.00        | First Floor |   |
|--------------|-------------|---|
| 2.25m x 6.1m | Master Bed  | 5.15m x 3.31m   |
| 4.9m x 3.5m  | Ensuite     | 2.1m x 1.55m  |
| 5.8m x 5.4m  | Bedroom 1   | 3.61m x 2.63m   |
|              | Bedroom 2   | 3.61m x 3.18m   |
|              | Bedroom 3   | 3.03m x 2.49m   |
|              | Bathroom    | 2.25m x 2.1m  |
|              | 4.9m x 3.5m | 2.25m x 6.1m Master Bed 4.9m x 3.5m Ensuite 5.8m x 5.4m Bedroom 1 Bedroom 2 Bedroom 3 |







**Ground Floor Plan** 

First Floor Plan



**Site:** 9

# 4 Bedroom family home

# **HOUSE TYPE (C)**





4.48m x 3.52m

5.88m x 5.12m

| First Floor |               |
|-------------|---------------|
| Master Bed  | 5.87m x 3.51m |
| Bedroom 1   | 2.25m x 3.57m |
|             |               |

**Bedroom 2** 

2.52m x 3.57m

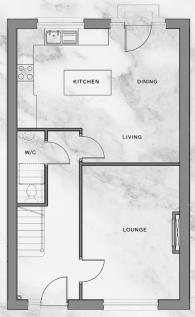
**Site: 11** 

**Ground Floor** 

Kitchen / Dining

**Living Room** 

3 Bedroom family home



BEDROOM 02 BEDROOM 01 MASTER BEDROOM

**Ground Floor Plan** 

First Floor Plan



## **Finishes / Choices / Extras**



These properties have been designed to the highest standards of finish, but everyone has their own tastes. As such there are a few options for the following features at each property.

#### Kitchen

| Standard Laminate Worktop: | Included (Options Available**)               |  |
|----------------------------|--|--|
| Solid Worktop:             | From: £2,100.00* Extra (Options Available**) |  |
| Worktop Style/Colour:      | See Samples in Show-House**                  |  |

| Single Piece Cupboard Doors: | Included (Colour Choices Available**)      |  |
|------------------------------|--|--|
| 5 Piece Cupboard Doors:      | From: £600.00* Extra (Options Available**) |  |
| Cupboard Colours:            | See Samples in Show-House**                |  |

#### **Additional Extras**

| Cornice to Livingroom & Hall | £759.00 |
|------------------------------|---------|
|------------------------------|---------|

#### **Flooring**

| Ground Floor (Living Room & Hall)        | Laminate Wood - Included                |
|--|---|
| Kitchen / GF W/C / Master Bath / Ensuite | Tiles - Included (2x Style Choices**)   |
| Stairs / FF Landing / Master Bed         | Carpet - Included (4x Colour Choices**) |
| 2x FF Standard Bedrooms                  | Laminate Wood—Included                  |

#### **Sanitary Wear**

| Suite to Master Bathroom | Included |
|--------------------------|----------|
| Suite to Ensuite         | Included |
| Toilet & Sink to GF W/C  | Included |

<sup>\*</sup> Prices subject to change due to ongoing increases in the industry

<sup>\*\*</sup> Samples of options available are viewable in show house

# **Show House**









